DOZER BLADES





Tubeline manufacturing has been bringing hay and forage equipment to the market since 1995.

The early years focused on development of inline balewrappers, with a variety of other equipment such as bale feeders, hay accelerators, bale accumulators, and our Bale Boss processors. In 2012, manure spreaders were added to the equipment line. The Pitbull brand of silage blades was added and then expanded to include silage rakes. Pitbull products are manufactured in Elmira, Ontario. They are widely available at authorized agricultural equipment dealerships across Canada. In the US, we work with a network of distributors to manage the supply and support our position in the US market.

Pitbull Blades are designed for pit silo work. Available with the fullest range of motion on the market, Pitbull blades are capable at shaping bunks to any standard. Mitered ends minimize contact wih the pit silo walls and maximize material removal.

T100 Grade Steel

9570 R

High-strength, quench and tempered alloy steel, A high strength material with a yield strength over 100 ksi, (2x) the strength of regular steel.

JOHN DEER

AR400 Wear Points

Abrasion resistant steel, with a typical hardness of 400 BHN. The nickel and molybdenum content gives AR400 carbon steel the ability to resist wear better than all other carbon steel.

12' model shown with options.

APLS.

SELECTING A DDZER BLADE



Front Wheel Assist

FWA 1030

100-400 HP 10' - 16' Widths

Ideal for most straight frame tractors.

- 40" High Mouldboard
- 30° Angle (LR)
- Parallel Lift Height 40"-45"
- For silage

Undermount

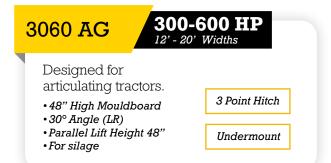
3 Point Hitch

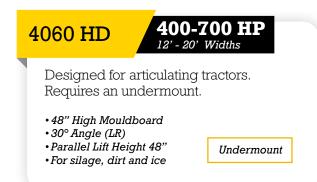


• Parallel Lift Height 40"-48" For silage



Four Wheel Drive









A Pit Bull blade is capable of eight different movements to aid in the shaping of your pit silos.



Lift *Up & Down* Lift is provided by either the lift group in an undermount or a 3PH.



Angle (30°) Left & Right Left and right angling of the blade.



Tilt (10°) Side to Side

Tilt allows one corner of the mouldboard to be raised or lowered.



Pitch Forward & Back

Changes the amount the mouldboard leans forward or back.



HIRE CELLE

Dual Disconnect Undermount



Front Wheel Assist Tractor Models

Pitbull's D2X Dual Disconnect Undermount, has completely changed the way undermount systems should perform. The D2X features both blade-only coupling as well as full undermount system disconnect.



Disconnecting at the blade is quick and easy, leaving the lifting assembly available for other applications and easier road travel. The lifting assembly tucks tightly against the nose of the tractor for unobstructed sightlines.



Removing the D2X undermount is a simple process that only takes a few minutes. With the full undermount disconnected, only a few coupling brackets remain, restoring the tractor to near original condition. The front bracket accepts OEM counterweights.



Hitchless Undermount Bracket



Four Wheel Drive Tractor Models

Pitbull brings operators the most advanced blade on the market, featuring our exclusive HUB design, the industry's only parallel lift blade and hitchless undermount bracket.

The HUB is Pitbull's answer to completely eliminating a bulky and awkward lifting assembly permanently mounted to the nose of the tractor. The HUB's slim design also provides impressive ground clearance at nearly factory specification.

NO BULKY LIFT ASSEMBLY

HIGH GROUND CLEARANCE



Configurations





Features



Folding Park Stand

Safely supports the Pitbull when disconnected from the tractor.



Adjustable Skid Shoes

Raise and lower the heavy plate skid shoes to the perfect height using the ratchet style adjustment.



Quick Attach Hydraulics*

Connect all hydraulic hoses at one time with the simple lever that makes hook up hassle-free.

*Not available on FWA 1030 Silage Blades.



Mitered Ends

For precision dozing flush against walls when the blade is angled.





12' model shown with options.

MODEL

FWA 1030 Widths 10' / 12' / 14' / 16'

Ideal for most front wheel assist straight frame tractors.



3/4" x 6" Cutting Edge

40" High Mouldboard

30° Angle Left and Right

40"-45"

Parallel Lift Height (approx.)

Options

- Silage Extension (18" High)
- Hydraulic Folding Silage Extension (18" High)
- Silage High Volume Endplates Notched bottom (30" deep from center of blade)
- High Volume Endplates Full Length (30" deep from center of blade)
- 12" Wide bolt on Mouldboard Extension
- 18" Single Row LED Light Bar Kit

Available Configurations

3 Point Hitch

Dozer Blade c/w 3 Point Hitch Mounting Brackets

4 Way

10' - FWA10304W103PH-23 12' - FWA10304W123PH-23 14' - FWA10304W143PH-23 16' - FWA10304W163PH-23

6 Way

10' - FWA10306W103PH-23 12' - FWA10306W123PH-23 14' - FWA10306W143PH-23 16' - FWA10306W163PH-23

.....

D2X Undermount

Dozer Blade c/w Tractor Mount and Lift Group

4 Way

10' - FWA10304W10PB-23 12' - FWA10304W12PB-23 14' - FWA10304W14PB-23 16' - FWA10304W16PB-23

8 Way

10' - FWA10308W10PB-23 12' - FWA10308W12PB-23 14' - FWA10308W14PB-23 16' - FWA10308W16PB-23



16' model shown with options.

MODEL **3050** AG Widths 14' / 16'

Designed for high output straight frame tractors such as the Fendt 1000 and Class Xerion series tractors.



44'' High Mouldboard

SU Angle Left and Right

40"-48" Parallel Lift Height (approx.)

Options

- Silage Extension (18" High)
- Hydraulic Folding Silage Extension (18" High)
- Silage High Volume Endplates Notched bottom (30" deep from center of blade)
- High Volume Endplates Full Length (30" deep from center of blade)
- 12" Wide bolt on Mouldboard Éxtension
- 30" Single Row LED Light Bar Kit

Available Configurations

<u> 3 Point Hitch</u>

Dozer Blade c/w 3 Point Hitch Mounting Brackets

4 Way

14' - FWA30504W143PH-23 16' - FWA30504W163PH-23

6 Way

14' - FWA30506W143PH-23 **16'** - FWA30506W163PH-23

.....

D2X Undermount

Dozer Blade c/w Tractor Mount and Lift Group

4 Way

14' - FWA30504W14PB-23 16' - FWA30504W16PB-23

8 Way

14' - FWA30508W14PB-23 **16'** - FWA30508W16PB-23



MODEL **3060** AG Widths 12' / 14' / 16' / 18' / 20'

Designed for articulating tractors.



48" High Mouldboard

30^o Angle Left and Right

48" Parallel Lift Height (approx.)

Options

- Silage Extension (28" High)
- Hydraulic Folding Silage Extension (28" High)
- Silage High Volume Endplates Notched bottom (36" deep from center of blade)
- High Volume Endplates Full Length (36" deep from center of blade)
- 12" Wide bolt on Mouldboard Extension
- 24" Wide bolt on Mouldboard Extension
- 30" Single Row LED Light Bar Kit

16' model shown with options.

Available Configurations

3 Point Hitch

Dozer Blade c/w 3 Point Hitch Mounting Brackets

4 Way

12' - FWD3060AG4W123PH-23 14' - FWD3060AG4W143PH-23

16' - FWD3060AG4W163PH-23

- 18' FWD3060AG4W183PH-23
- 20' FWD3060AG4W203PH-23

6 Way

12' - FWD3060AC6W123PH-23 14' - FWD3060AC6W143PH-23 16' - FWD3060AC6W163PH-23 18' - FWD3060AC6W163PH-23 18' - FWD3060AC6W183PH-23 20' - FWD3060AC6W203PH-23

.....

HUB Undermount

Dozer Blade c/w Tractor Mount and Lift Group


4 Way

- 12' FWD3060AG4W12-23 14' - FWD3060AG4W14-23 16' - FWD3060AG4W16-23 18' - FWD3060AG4W18-23
- 20' FWD3060AG4W20-23

8 Way

- 12' FWD3060AG8W12-23
- 14' FWD3060AG8W14-23
- 16' FWD3060AG8W16-23
- 18' FWD3060AG8W18-23
- 20' FWD3060AG8W20-23





16' model shown with options.

MODEL 4060_{HD} Widths 12' / 14' / 16' / 18' / 20'

Designed for articulating tractors. Requires an undermount.



48" High Mouldboard 30° Angle Left

and Right

B^{II} Parallel Lift Height (approx.)

Options

- Silage Extension (18" High)
- Hydraulic Folding Silage Extension (18" High)
- Silage High Volume Endplates Notched bottom (30" deep from center of blade)
- High Volume Endplates Full Length (30" deep from center of blade)
- 12" Wide bolt on Mouldboard Extension
- 30" Single Row LED Light Bar Kit

Available Configurations

HUB Undermount

Dozer Blade c/w Tractor Mount and Lift Group

4 Way

12' - FWD4060HD4W12-23 14' - FWD4060HD4W14-23 16' - FWD4060HD4W16-23 18' - FWD4060HD4W16-23 20' - FWD4060HD4W18-23

8 Way

12' - FWD4060HD8W12-23 14' - FWD4060HD8W14-23 16' - FWD4060HD8W16-23 18' - FWD4060HD8W16-23 20' - FWD4060HD8W18-23

*4060 HD requires an Undermount

Silage

Do more with a Pitbull **4060 HD** Dozer Blade.

The Pitbull 4060 HD Dozer Blade is designed to handle a variety of tasks with ease and efficiency. Dirt



Customize your blade.

Get the most in every pass with easy bolt on options designed to maximize material handling.



Silage Extension (Fixed)

The bolt on height extension increases your pushing surface.



Bolt-on High Volume End Plates Improves load control and carrying ability.



Hydraulic Silage Extension

The hydraulic silage extension allows operators to raise or lower the silage extension for better visibility on the road or in the yard.

.....



LED Lights Don't let

darkness get in the way with a mouldboard mounted LED light system.



Bolt-on

High Volume Silage End Plates

Notched bottom prevents the plates from bottoming out and improves material flow.



Bolt-on Mouldboard Extensions

.....

Increases the overall mouldboard width to move more material in each pass.

See blade models for available width(s).

MAIN SPECIFICATIONS

Blad	es			
	FWA 1030	3050 AG	(3060 AG	4060 HD
Tractor Horsepow Front Wheel	100-	300-	ions	
Assist Four Wheel Drive	400	500	300- 600	400- 700
Mounting Option D2X Undermount	s •			100
HUB Undermount 3 Point Hitch	•	•	•	•
Undermount Mov Lift	rements •	•	٠	•
Angle Pitch	•	•	•	•
Tilt 3 Point Hitch Mov	• vements	•	•	•
Lift	•	•	•	
Angle Pitch	• Requires	• s hydraulic	• top link	
Tilt Mouldboard	•	•	•	
Height 10' Width	40" •	44"	48"	48"
12' Width	•		•	•
14' Width 16' Width	•	•	•	•
18' Width 20' Width			•	•

Blade Weights

FWA 1030	
FWA10304W103PH	2,076
FWA10304W10PB	*4,228
FWA10306W103PH	2,201
FWA10308W10PB	*4,477
FWA10304W123PH	2,182
FWA10304W12PB	*4,397
FWA10306W123PH	2,307
FWA10308W12PB	*4,584
FWA10304W143PH	2,288
FWA10304W14PB	*4,565
FWA10306W143PH	2,413
FWA10308W14PB	*4,690
FWA10304W163PH	2,746
FWA10304W16PB	*5,023
FWA10306W163PH	2,871
FWA10308W16PB	*5,148

3050 AG

FWA30504W143PH-23	3,636
FWA30504W14PB-23	*3,935
FWA30506W143PH-23	4,135
FWA30508W14PB-23	*4,435
FWA30504W163PH-23	4,068
FWA30504W16PB-23	*4,368
FWA30506W163PH-23	4,568
FWA30508W16PB-23	*4,868

*Weight includes silage extension and mount

3060 AG	
FWD3060AG4W123PH-23	3,900
FWD3060AG4W12-23	*8,007
FWD3060AG6W123PH-23	3,900
FWD3060AG8W12-23	*8,454
FWD3060AG4W143PH-23	4,100
FWD3060AG4W14-23	*8,200
FWD3060AG6W143PH-23	4,100
FWD3060AG8W14-23	*8,647
FWD3060AG4W163PH-23	4,300
FWD3060AG4W16-23	*8,395
FWD3060AG6W163PH-23	4,300
FWD3060AG8W16-23	*8,842
FWD3060AG4W183PH-23	4,500
FWD3060AG4W18-23	*8,592
FWD3060AG6W183PH-23	4,500
FWD3060AG8W18-23	*9,039
FWD3060AG4W203PH-23	4,700
FWD3060AG4W20-23	*8,786
FWD3060AG6W203PH-23	4,700
FWD3060AG8W20-23	*9,233


4060 HD	
FWD4060HD4W12-23	*9,073
FWD4060HD8W12-23	*9,539
FWD4060HD4W14-23	*9,348
FWD4060HD8W14-23	*9,814
FWD4060HD4W16-23	*9,623
FWD4060HD8W16-23	*10,089
FWD4060HD4W18-23	*9,899
FWD4060HD8W18-23	*10,365
FWD4060HD4W20-23	*10,176
FWD4060HD8W20-23	*10,642



Pitbull warrants to the original purchaser all products to be free from defects in material and workmanship for a period of two (2) years from the date of purchase.

Produced by Tube-Line Manufacturing Ltd.

CONNECT ON Social Media Grass Fork



PB144GF model shown.

Silage Rake

with Push Plate



PB096R model shown.

Dozer Blades Front Wheel

Assist

12' model shown with options.



Dozer Blades Four Wheel Drive

with options.

Four Wheel Drive 16' model shown



Tubeline Manufacturing Ltd.

6455 Reid Woods Drive RR#4 Elmira, ON, Canada, N3B 2Z3

Tel. (519) 669-9488 Fax: (519) 669-5808 Toll Free: (888) 856-6613 sales@tubeline.ca www.pitbullblades.com

Authorized Dealer

E&OE January 2025 24191-02 | Printed in Canada